

## **Brass Hydraulic Fittings**

Air-Way Manufacturing Company



Refer to "Tube Fittings, JIC-SAE" Chart For sizes

Applicable items are also shown with an SAE number in the top portion of the box. In example, (070112).








# **Push-Lok Style Hose Barbs**

Refer to size chart below.



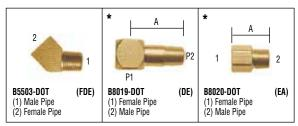
Tube Fittir	ıgs, JIC						
Dash Number	4	5	6	8	10	12	16
Tube O.D.	1/4	5/16	3/8	1/2	5/8	3/4	1
Straight Thread	7/16-20	1/2-20	9/16-18	3/4-16	7/8-14	1-1/16-12	1-5/16-12
Standard	Pipe Threa	ıds					
Standard	Pipe Threa	nds					
Dash Number	Pipe Threa	nds 4	6		8	12	16
	_		6 3/8		8 1/2	12 3/4	16 1
Dash Number Pipe Thread NPSM-NPTF	2	4 1/4	•			-	16
Dash Number Pipe Thread NPSM-NPTF	<b>2</b> 1/8	4 1/4	•			-	16 1

#### **Hose Barbs**

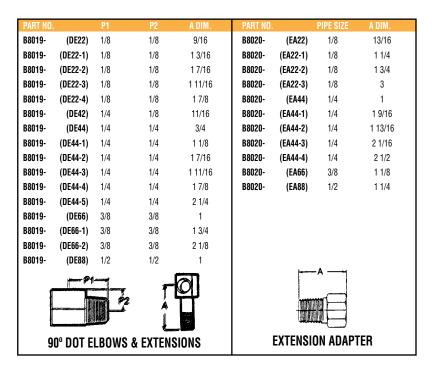
Refer to "Tube Fittings, JIC-SAE" Chart For sizes



### **Dot Elbows And Extensions**




<sup>\*</sup> See Chart for available lengths and dimensions



### **Pipe Fittings**

Refer to "Standard Pipe Fittings" chart for sizes



#### **Ordering Information - Adapters**

Sizes of fittings are indicated by dash number relating to sixteenths of and inch for the O.D. of the tube (JIC) size used. For example: 1/2" O.D. tube is 8/16, or -8 size. Male or Female pipe threads are similar in that a 1/2" pipe thread is also 8/16, or -8 size.

Order standard adapters from the appropriate chart with appropriate dash numbers. For example: B2404-8-8 is 1/2" male tube (JIC) with 3/4-16 straight thread on one end, and 1/2" male pipe thread on the other end. Jump size adapters are also available, (i.e. B2501-8-12 is 1/2" male tube (JIC) with 3/4-16 straight thread on one end, and 3/4" male pipe on the other end.)

#### **Ordering Information - Hose Fittings**

Size of hose is also indicated by dash number relating to sixteenths of an inch for the I.D. of the hose. For example: 1/2" I.D. hose is 8/16, or -8 size. Order hose fittings from the appropriate chart with the appropriate dash numbers. For example: B8006-6-6 represents for 3/8" I.D. hose on one end and 3/8" Female JIC swivel with 9/16-18 straight thread on the other end.

Patriot Brass	Material Specifications			
<b>Fittings</b>	ASTM	Type		
Forged Bodies	B124	CA377		
Bar Stock Bodies	B16	CA-360		
Bar Stock Tube Nuts	B16	CA-360		

